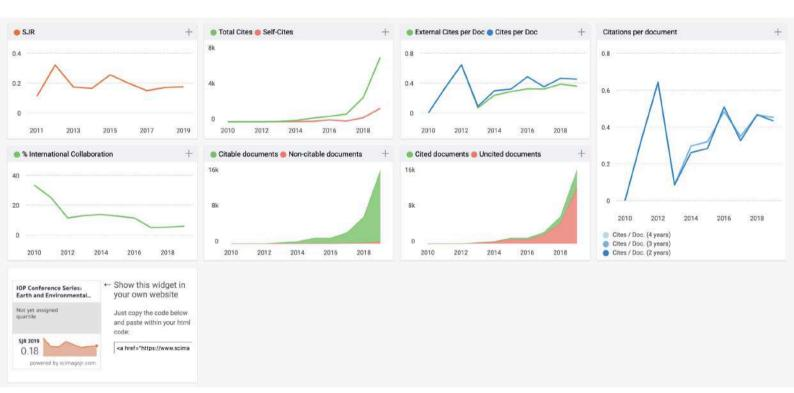
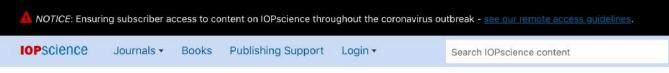
IOP Conference Series: Earth and Environmental Science

8 Country United Kingdom - IIII SIR Ranking of United Kingdom Earth and Planetary Sciences Earth and Planetary Sciences (miscellaneous) Subject Area and Category Environmental Science Environmental Science (miscellaneous) H Index Publisher IOP Publishing Ltd. Conferences and Proceedings Publication type 17551315, 17551307 ISSN 2010-2020 Coverage The open access IOP Conference Series: Earth and Environmental Science (EES) provides a fast, versatile and cost-effective proceedings Scope publication service. Homepage How to publish in this journal Contact Join the conversation about this journal



http://aasec.conference.upi.edu/2019/

Cover prosiding



Assoc.

Journal of Physics: Conference Series

Issues

Volume 1402, 2019

4th Annual Applied Science and Engineering Conference 24 April 2019, Bali, Indonesia Accepted papers received: 01 November 2019 Published online: 16 December 2019

Latest issues

(complete)

- Number 1, December 2019
- Number 2, December 2019
- Number 3, December 2019
- Number 4, December 2019
- Number 5, December 2019
- Number 6, December 2019
- Number 7, December 2019

AASEC 2019 - Bali, Indonesia

Welcome to the 4th Annual Applied Science and Engineering Conference (AASEC) 2019. Hosted by Technical and Vocational Education Study Program, School of Postgraduate Studies, Universitas Pendidikan Indonesia and UPI Publication Center, Universitas Pendidikan Indonesia, in collaboration with Universitas Warmadewa, Bali, Indonesia. This year's AASEC will take place on 24 April 2019 in Bali, Indonesia

http://aasec.conference.upi.edu/2019/calendar/



Photos of Conference Day



(HTTP://AASEC.CONPERENCE

Committee

Advisory Board

Prof. Dr. Wahyu Widada (Universitas Bengkulu) Prof. Dr. Muhammad Ali Ramdhani, M.T. (UIN Sunan Gunung Diati Bandung) Dr. Hadi Kuncoro, M. Farm., Apt. (Universitas Mulawarman) Dr. Astri Rinanti, MT (Universitas Trisakti) Dr. Hilmi Aulawi, M.T. (Sekolah Tinggi Teknologi Garut) Dr. Juniastel Rajagukguk, M.Si (Universitas Negeri Medan) Dr. Ir. Herman S., MBA. (Universitas Komputer Indonesia) Dr. Endarto Y Wardhono, (Universitas Sultan Ageng Tirtayasa, Banten) Dr. Niken Subekti, MSi (Universitas Negeri Semarang) Dr. Sudi Dul Aji (Universitas Kanjuruhan Malang) Dr. July Hidayat, M.Sn. (Universitas Pelita Harapan) Dr. Jarman Arroisi, M.A. (Universitas Darussalam Gontor Ponorogo Jatim) Dr. Ir. Suharsono. (UPN Veteran Yogyakarta) Dr. Setia Budi, M.Sc (universitas Negeri jakarta) Dr. Ade Yeti Nuryantini, S.Pd., M.Pd., M.Si. (UIN Sunan Gunung Djati Bandung) Dr. Bebeh Wahid Nuryadin (UIN Sunan Gunung Djati Bandung) Dr. Melati Ferianita Fachrul, MS. (Universitas Trisakti) Dr.rer.nat. I Gusti Ngurah Agung Suryaputra, S.T., M.Sc. (Universitas Pendidikan Ganesha) Daniel Sutopo Pamungkas, PhD (Politeknik Negeri Batam) Cynthia Wuisang, ST, MUrbHabMgt., PhD (Universitas Sam Ratulangi) Ir. Isri Ronald Mangangka, M.Eng., Ph.D. (Universitas Sam Ratulangi)

Scientific Committee

Prof. Dr. Asep Kadarohman, Universitas Pendidikan Indonesia, Indonesia Prof. Dr. Didi Sukyadi, M. A., Universitas Pendidikan Indonesia, Indonesia Prof. Dr. Anna Permanasari, Universitas Pendidikan Indonesia, Indonesia Prof. Dr. Sumarto, Universitas Pendidikan Indonesia, Indonesia Prof. Dr. M. Syaom Barliana, Universitas Pendidikan Indonesia, Indonesia Prof. Dr. Ratih Hurriyati, Universitas Pendidikan Indonesia, Indonesia Dr. Ir. Taufiq Saidi, M. Eng., Universitas Syiah Kuala, Indonesia Dr. Erfan Handoko, M.Si., Universitas Negeri Jakarta, Indonesia Dr. Hilmi Aulawi, MT., Sekolah Tinggi Teknologi Garut, Indonesia Dr. Astri Rinanti, MT., Universitas Trisakti, Indonesia Dr. Prantasi H. Tjahjanti, Universitas Muhammadiyah Sidoarjo, Indonesia Dr. Rositayanti Hadisoebroto, ST., MT., Universitas Trisakti, Indonesia Erfan Rohadi, ST., M.Eng., PhD. b., Politeknik Negeri Malang, Indonesia Indrazno Siradjuddin, ST, MT, PhD., Politeknik Negeri Malang, Indonesia Irwan Alnarus Kautsar, Ph.D., Universitas Muhammadiyah Sidoarjo, Indonesia Muhammad Nur Hudha, M.Pd., Universitas Kanjuruhan Malang, Indonesia

Organizing Committee

Conference Chair: Dr. Ade Gafar Abdullah, M.Si. – Universitas Pendidikan Indonesia

Co- Conference Chair:

Ari Arifin Danuwijaya, M.Ed. – Universitas Pendidikan Indonesia

Members:

Dr. Eng. Asep Bayu DaniNandiyanto – Universitas Pendidikan Indonesia Dr. Isma Widiaty, M.Pd. – Universitas Pendidikan Indonesia Cep Ubad Abdullah, M.Pd. – Universitas Pendidikan Indonesia Dr. Dadang Lukman Hakim – Universitas Pendidikan Indonesia Journal of Physics: Conference Series

Table of contents
Volume 1402 2019 • Previous issue Next issue • Accepted papers received: 01 November 2019 Published online: 16 December 2019
Open all abstracts
Issue 2
OPEN ACCESS 02200 Modular panel house design with prefabricated production technology
E S Soegoto, R Subarjat and T Valentina
+Open abstract View article PDF
OPEN ACCESS Safety factor analysis of landslides hazard as a result of rain condition infiltration on Buyan-Beratar Ancient Mountain I N Sinarta and I W A Basoka
◆Open abstract View article PDF
OPEN ACCESS 02210
Biodegradation of LLDPE plastic by mixed bacteria culture of <i>Pseudomonas aeruginosa</i> and <i>Brevibacterium</i> sp.
E Dwicania, A Rinanti and M F Fachrul
+Open abstract Tiew article PDF
OPEN ACCESS Removal of heavy metal (Cu2+) by immobilized microalgae biosorbent with effect of temperature and contact time
N A Lieswito, A Rinanti and M F Fachrul
+Open abstract 🔄 View article 🄁 PDF

PAPER • OPEN ACCESS

Biodegradation of LLDPE plastic by mixed bacteria culture of *Pseudomonas aeruginosa* and *Brevibacterium* sp.

To cite this article: E Dwicania et al 2019 J. Phys.: Conf. Ser. 1402 022105

View the article online for updates and enhancements.



IOP ebooks[™]

Bringing together innovative digital publishing with leading authors from the global scientific community.

Start exploring the collection-download the first chapter of every title for free.

Journal of Physics: Conference Series

Biodegradation of LLDPE plastic by mixed bacteria culture of Pseudomonas aeruginosa and Brevibacterium sp.

E Dwicania, A Rinanti and M F Fachrul*

Department of Environmental Engineering, Faculty of Landscape Architecture and Environmental Technology, Universitas Trisakti, Jakarta, Indonesia

*melati@trisakti.ac.id

Abstract. Plastics take more than 400 years to naturally degrade. This study therefore aims to degrade Linear Low Density Polyethylene (LLDPE) plastic using a mixture of culture bacteria Pseudomonas aeruginosa and Brevibacterium sp. Pieces of LLDPE plastic measuring 1 x 1 cm2, weighing 10 grams are put into containers containing Nutrient Broth (NB) growth media. The biodegradation process is carried out for 30 days with the test parameters being temperature (°C) and acidity (pH). The Gravimetric method was used to determine weight, while Fourier Transform Infrared (FTIR) analysis was used to actuate the morphology, changes in structure and surface of polyethylene. The results showed that mixed bacterial culture has the potential to degrade LLDPE plastic with a removal percentage of 2-7%, which is based on gravimetric analysis at 25°C, acidity value (pH) 7 for 30 days. Therefore, this study proves that mixed bacterial cultures degrades LLDPE plastic by using it as a carbon source.

1. Introduction

Presently, one of the common environmental problems not properly handled is plastic waste. Over the past few years, there has been an increase in the amount of waste generated by plastic due to its increasing amount of usage [1]. Plastics are polymers that are resistant or resistant to microbial activity so that their existence can last for years in nature. The most commonly used thermoplastic group is Polyethylene (PE) plastic [2]. Polyethylene (PE) is a polymer consisting of a long chain ethylene monomer (C2H4). HDPE, LLDPE and LDPE are types of polyethylene [3]. Polyethylene (PE) plastics have resistant properties that cause problems that are very alarming in nature. In most countries, pollution due to plastic is caused by improper recycling and waste management systems [4].

Biodegradation of plastic waste is one way to reduce plastic waste in nature [5]. Enzymatic biodegradation of plastic waste is one way to reduce this process in nature enzymatic. This method which utilizes enzymes possessed by microbes increases the rate at which plastics degrade without causing damage to the environment [6]. Biodegradation is a material change caused by biological activity in microorganisms such as bacteria and fungi. Plastics usually decompose both aerobically and anaerobically in landfills. The aerobic biodegradation produces carbon dioxide and water during the decomposition process, while anaerobic biodegradation produces carbon dioxide gas, water and methane [7]. Furthermore, some microbes isolated from soil, sea water, and compost degrades polyethylene [8]. Biodegradation of plastic by microbes is caused by the oxidation or hydrolysis process by enzymes from microbes which cause an aerobic or anaerobic chain chain enange [9].

Content from this work may be used under the terms of the Creative Commons Attribution 3.0 licence. Any further distribution of this work must maintain attribution to the author(s) and the title of the work, journal citation and DOI. Published under licence by IOP Publishing Ltd 1

4th Annual Applied Science and Engineering Conference		IOP Publishing
Journal of Physics: Conference Series	1402 (2019) 022105	doi:10.1088/1742-6596/1402/2/022105

The biodegradation process by microbes takes place due to several factors, including temperature, soil characteristics, pH, O2 availability, nutrients, contaminants, humidity and porosity. However, those consisting of pH, temperature, nutrients, minerals, oxygen, and humidity must match the type of microorganism utilized. Temperature and pH are the most essential factors capable of affecting the working speed of enzymes in degrading the substrate. Increased temperature rises the kinetic energy in the substrate molecules, enzymes and the degradation process. However, when the temperature exceeds its limit, it leads to denaturation, and when it is too low, it inhibits the action of the enzyme. In addition, the value of acidity (pH) is also a very important factor because only certain enzymes decompose substrates according to its activity. If the pH corresponds to the activity of the enzyme, then it ability to degrade the substrate will be more optimal [10].

During the biodegradation process, microbes form biofilms on the surface which allow them to break down high molecular weight polymers into smaller sizes or produces short chains such as oligomers and monomers through enzymatic processes [11]. Small molecules pass through bacterial and semipermeable membranes and used as carbon as well as energy sources [12]. Enzymes produced by microbes to degrade plastic are very effective without causing damage to the environment [13].

Biodegradation of LLDPE plastic has been demonstrated in previous studies using a single culture bacterium Serratia marcescens which was incubated for 56 days. The result indicated that the bacteria could degrade LLDPE plastic This is evidenced by the results of the percentage loss of plastic weight during incubation of 25% [14]. Based on the description above, this study aims to examine the culture ability of a mixture of Pseudomonas aeruginosa and Brevibacterium sp. in degrading LLDPE type plastic.

2. Research methods

2.1. Mechanical LLDPE plastic preparation

The plastic used in this study is a Linear Low Density Polyethylene (LLDPE), with samples stripped to 1x1 cm² in size, sterilized with 70% alcohol, and dried in UV at LAF (Bio 60-M) for approximately 15 minutes. The resulting plastic pieces are rinsed with distilled water and dried in an oven at 50°C for 24 hours [15]. It is weighed using an analytical balance to determine the initial dry weight of the plastic.

2.2. Bacterial cultivation

Mixed culture of *Pseudomonas aeruginosa* and *Brevibacterium* sp. that was collected from Biology/Environmental Microbiology Laboratory, Environmental Engineering Department, Trisakti University. It was used as a biodegradator to degrade LLDPE plastic. It was further cultivated on NA growth media for 7-14 days at room temperature and placed in an incubator for 48 hours.

2.3. Biodegradation of LLDPE plastic

LLDPE plastic removal test was carried out in 2 stages, namely optimization of temperature and acidity value (pH). The first step in determining the optimization of temperature variations was prepared Nutrient Broth (NB) growth medium in a 100 mL container added with 1 N NaOH solution to produce pH value of 7. Then, 10 grams of $1x1 \text{ cm}^2$ LLDPE plastic stripped were added, to 10% mixed culture in 80 mL of total solution volume. The solution was treated with different temperature variations, namely 25, 30, and 35 (°C). At each treatment, incubation was carried out in a shaker with a rotating speed of 180 rpm for 30 days.

After obtaining the optimum temperature, acidity value (pH) was determined by varying the values of 5, 7 and 9. On the 30th day, a piece of plastic sample was washed with 70% Ethanol solution to remove the mass of bacterial cells forming the remaining film in the surface layer. Plastic samples rinsed with 70% Ethanol solution are dried at 45°C for 24 hours [15] with several analytical methods used in determining the existence of allowances, including Gravimetric and Fourier Transform Infrared (FTIR) analysis methods [16].

4th Annual Applied Science and Engineering Conference		IOP Publishing
Journal of Physics: Conference Series	1402 (2019) 022105	doi:10.1088/1742-6596/1402/2/022105

2.4. Percentage decrease in LLDPE plastic sample weight

Plastic samples were incubated and dried, then weighed with analytical balance. This is carried out to determine the percentage of weight reduction in plastic samples gravimetrically. The following formula was used to determine it:

% weight loss =
$$\frac{a-b}{a}$$
 x 100% (1)

a = The weight of the plastic before it is degraded

b = Plastic weight after being degraded

The percentage of biodegradation was evaluated by comparing the initial dry weight of polyethylene before and after incubation. The research hypothesis is that microorganisms uses polyethylene as a carbon source other than NB media [17].

3. Result and discussion

Mixed culture of *Pseudomonas aeruginosa* and *Brevibacterium* sp. has the ability to degrade xenobiotic polymer compounds [15]. It is an evident to reduce LLDPE plastic for 30 days with the percentage based on temperature and pH variations as shown in figures 1 and figure 2.

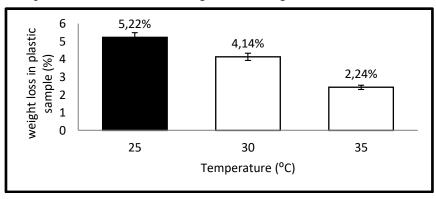


Figure 1. LLDPE Plastic Biodegradation - % of weight loss of LLDPE plastic based on temperature variations.

Mixed culture of *Pseudomonas aeruginosa* and *Brevibacterium* sp. are able to grow well during the 30 days' incubation period in Erlenmeyer containing Nutrient Broth (NB) and 10 grams of LLDPE plastic samples, with differing temperatures, of 25, 30 and 35 (°C). The highest percentage of plastic weight allowance of 5.22% occurred at 25°C. This proves that there is a biodegradation process of LLDPE plastic by a mixed culture of *Pseudomonas aeruginosa* and *Brevibacterium* sp.

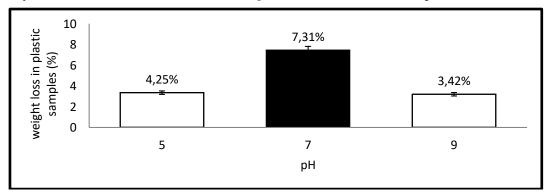


Figure 2. LLDPE Plastic Biodegradation - % of weight loss of LLDPE plastic based on temperature variations.

4th Annual Applied Science and Engineering Conference		IOP Publishing
Journal of Physics: Conference Series	1402 (2019) 022105	doi:10.1088/1742-6596/1402/2/022105

With the same environmental conditions, at a temperature of 25°C culture mixture of *Pseudomonas aeruginosa* and *Brevibacterium* sp. also grow well in containers containing Nutrient Broth (NB) and 10 grams of LLDPE plastic samples with varying pH values of 5, 7 and 9. The largest percentage percentage of 7,31% occurs at pH 7. Mix Culture isolate of *Pseudomonas aeruginosa* bacteria and *Brevibacterium* sp. sticking to form a biofilm on the surface of LLDPE plastic samples which is one of the carbon sources in the Nutrient Broth (NB) media. Biofilms on plastic surfaces also grows by utilizing polymers as carbon sources [17]. In primary degradation, the main chain divides and forms oligomers or monomers owing to the presence of an enzyme secreted by bacteria to break down the main polymer chain [18-20]. Therefore, the mixed culture of *Pseudomonas aeruginosa* and *Brevibacterium* sp. era able to degrading LLDPE plastic samples.

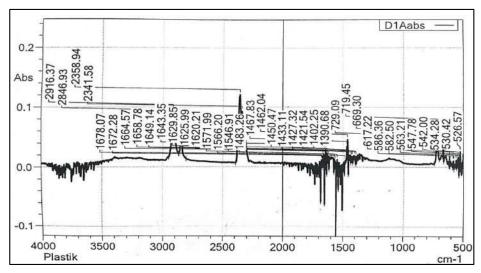


Figure 3. LLDPE Plastic Biodegradation – LLDPE plastic FTIR spectrum before treatment.

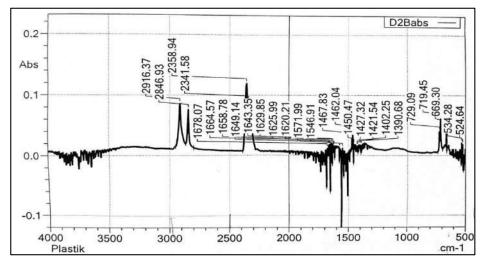


Figure 4. LLDPE Plastic Biodegradation – LLDPE plastic FTIR spectrum after treatment.

Biodegradation of LLDPE plastic was confirmed using Fourier Transform Infrared (FTIR) in the range of wave numbers 2500-3000 cm-1 which is a typical peak of PE compounds (Figures 3 and 4). In incubated or treated samples, there was a decrease in intensity, from an initial intensity of 0.093 at wavelengths of 2846.93 cm-1 and 0.121 at wavelengths of 2916.37 cm-1 (Figure 3) to 0.076 at wavelengths of 2846.93 cm-1 and 0.086 at wavelengths of 2916.37 cm-1 (Figure 4). Gravimetric and

FTIR analyzes that have been carried out show the ability of a mixture of *Pseudomonas aeruginosa* and *Brevibacterium* sp. to degrade LLDPE plastic by using it as a carbon source [21].

4. Conclusion

Mixed culture of this bacterium is able to grow in the growth media of Nutrient Broth (NB) containing LLDPE plastic. This study also proved that *Pseudomonas aeruginosa* and *Brevibacterium* sp. has the potential to degrade LLDPE plastic at pH values of 5, 7, 9 and temperatures of 25, 30, 35 (°C). The highest percentage of plastic dry weight loss of 7.31% gravimetrically occurs at 25°C and pH 7. It is suspected that mixed culture of bacteria is able to utilize LLDPE plastic as a carbon source or energy source for its growth. Further studies are needed for plastic degradation by Mixed culture of *Pseudomonas aeruginosa* and *Brevibacterium* sp. takes place faster with a higher percentage allowance.

References

- Poonam K, Rajababu V and Patel H. 2013. Diversity of Plastic Degrading Microorganisms and Their Apparaisal on Biodegradable Plastic *Journal Ecology and Environmental Research* 11(3) 441-449
- [2] Kavitha R, Anju K Mohanan and Bhuvaneswari V 2014 Biodegradation of low density polyethylene by bacteria isolated from oil contaminated soil *International Journal of Plant, Animal and Environmental Sciences*
- [3] Pramila R and Ramesh K V 2011 Biodegradation of low densitypolyethylene (LDPE) by fungi isolated from municipal landfill area *J Microbiol Biotechnol* **1** 131-136
- [4] Jayasiri H B, Purushothman C S and Vennila A 2013 Plastic litter accumulation on high-water strandline of urban beaches in Mumbai, India *Environ Monit Assess* **185** 7709-7719
- [5] Baljit S and Nisha S 2008 Mechanistic Implications of Plastic Degradation *Polymer Degradation* and Stabiliwty 93 561-584
- [6] Bhardwaj H, Gupta R and Tiwari A 2012 Microbial Population Associated With Plastic Degradation *Scientific Reports* **5** 272-274
- [7] Alshehrei, Fatimah.2017. Biodegradation of Synthetic and Natural Plastic by Microorganisms. Journal of Aplied & Environmental Microbiology. 5, 1: 8-19.
- [8] Yoon M G, Jeon H J and Kim M N 2012 Biodegradation of Polyethylene by a Soil Bacterium and AlkB Cloned Recombinant Cell *J Bioremed Biodegrad* **3**(4) 1-8
- [9] Kumar S, Das P M, Rebecca L J and Sharmila S 2013 Isolation and identification of LDPE degrading fungi from municipal solid waste *Journal of Chemical and Pharmaceutical Research* 5(3)78-81
- [10] Shallu S, Hardik P and Jaroli D P 2014 Factors Affecting the Rate of Biodegradation of Polyaromatic Hydrocarbons *International Journal of Pure&Applied Bioscience* **2**(3)185-202
- [11] Bhone M K, Ravi C, Meena K S, Chu S L and Kishore R S 2012 Biodegradation of Low Density Polyethylene (LDPE) by Pseudomonas Species *Indian J. Microbiol.* 52(3) 411-419
- [12] Alshehrei F 2017 Biodegradation of Synthetic and Natural Plastic by Microorganisms *Journal of Aplied&Environmental Microbiology* **5**(1) 8-19
- [13] Hilmani B, Richa G and Archana T 2012 Microbial Population Associated With Plastic Degradation 1(5)
- [14] Odusanya S A, Nkwogu J V, Alu N, Etuk U G A, Ajao J A, Osinkolu G A and Uzomah A C 2013 Preliminary Studies on Microbial Degradation of Plastics Used in Packaging Potable Water in Nigeria Journal of Nigerian Institute of Food Science and Technology 31(2) 63-72
- [15] Al-Jailawi, Majid H, Rasha S Ameen and Ali A Al-Saraf 2015 Polyethylene degradation by Pseudomonas putida S3A 90-97
- [16] Ponniah S, Anandan S, Kaliappan N, Thangavelu S and Veerapandiyan T 2015 Biodegradation of Plastics by Pseudomonas putida isolated from Garden Soil Samples 1(3) 90-97
- [17] Sonil N and Smiti S S 2010 Biodegradability of Polyethylene by Brevibacillus, Pseudomonas,

Journal of Physics: Conference Series

and Rhodococcus spp New York Science Journal 3(7)

- [18] Priyanka N and Archana T 2011 Biodegradability of Polythene and Plastic by the Help of Microorganism: A Way for Brighter Future *Peng J Environment Analytic Toxicol* **1**(4)
- [19] Usha R, Sangeetha T and Palaniswamy M 2011 Screening of polyethylene degrading microorganisms from garbage soil *Libyan agriculture research center journal international* 2(4) 200-204
- [20] Fachrul M F and Rinanti A 2018 Bioremediation of Microplastic Pollutant in Aquatic Ecosystem by Indigenous Bacteria *Prosiding Seminar Nasional Kota Berkelanjutan*
- [21] Atefeh E, Ahmad A P, Hossein A A, Farzin S and Ensieh E 2013 Biodegradation of Low-Density Polyethylene (LDPE) by Mixed Culture of Lysinibacillus xylanilyticus and Aspergillus niger in Soil *PLoS ONE* 8(9)

Biodegradation of LLDPE plastic by mixed bacteria culture of Pseudomonas aeruginosa and Brevibacterium sp.

by Perpustakaan Faltl

Submission date: 13-Apr-2023 02:42PM (UTC+0700) Submission ID: 2063303996 File name: File_13.pdf (287.61K) Word count: 2523 Character count: 13703 4th Annual Applied Science and Engineering Conference

Journal of Physics: Conference Series

1402 (2019) 022105

IOP Publishing doi:10.1088/1742-6596/1402/2/022105

Biodegradation of LLDPE plastic by mixed bacteria culture of Pseudomonas aeruginosa and Brevibacterium sp.

E Dwicania, A Rinanti and M F Fachrul*

Department of Environmental Engineering, Faculty of Landscape Architecture and Environmental Technology, Universitas Trisakti, Jakarta, Indonesia

*melati@trisakti.ac.id

Abstract. Plastics take more than 400 years to naturally degrade. This study therefore aims to degrade Linear Low Density Polyethylene (LLDPE) plastic using a mixture of culture bacteria Pseudomonas aeruginosa and Brevibacterium sp. Pieces of LLDPE plastic measuring 1 x 1 cm2, weighing 10 grams are put into containers containing Nutrient Broth (NB) growth media. The biodegradation process is carried out for 30 days with the test parameters being temperature (%C) and acidity (pH). The Gravimetric method was used to determine weight, while Fourier Transform Infrared (FTIR) analysis was used to actuate the morphology, changes in structure and surface of polyethylene. The results showed that mixed bacterial culture has the potential to degrade LLDPE plastic with a removal percentage of 2-7%, which is based on gravimetric analysis at 25°C, acidity value (pH) 7 for 30 days. Therefore, this study proves that mixed bacterial cultures degrades LLDPE plastic by using it as a carbon source.

1. Introduction

Presently, one of the common environmental problems not properly handled is plastic waste. Over the past few years, there has been an increase in the amount of waste generated by plastic due to its increasing amount of usage [1]. Plastics are polymers that are resistant or resistant to microbial activity so that their existence can last for years in nature. The most commonly used thermoplastic group is Polyethylene (PE) plastic [2]. Polyethylene (PE) is a polymer consisting of a long chain ethylene monomer (C2H4). HDPE, LLDPE and LDPE are types of polyethylene [3]. Polyethylene (PE) plastics have resistant properties that cause problems that are very alarming in nature. In most countries, pollution due to plastic is caused by improper recycling and waste management systems [4].

Biodegradation of plastic waste is one way to reduce plastic waste in nature [5]. Enzymatic biodegradation of plastic waste is one way to reduce this process in nature enzymatic. This method which utilizes enzymes possessed by microbes increases the at which plastics degrade without causing damage to the environment [6]. Biodegradation is a material change caused by biological activity in microorganisms such as bacteria and fungi. Plastics usually decompose both aerobically and anaerobically in landfills The aerobic biodegradation produces carbon dioxide and water during the decomposition process, while anaerobic biodegradation produces carbon dioxide gas, water and methane [7]. Furthermore, some microbes isolated from soil, sea water, and compost degrades polyethylene [8]. Biodegradation of plastic by microbes is caused by the oxidation or hydrolysis process by enzymes from microbes which cause an aerobic or anaerobic chain chain change [9].



Content from this work may be used under the terms of the Creative Commons Attribution 3.0 licence. Any further distribution of this work must maintain attribution to the author(s) and the title of the work, journal citation and DOI. Published under licence by IOP Publishing Ltd 1

th Annual Applied Science and Engineering Conference		IOP Publishing
Journal of Physics: Conference Series	1402 (2019) 022105	doi:10.1088/1742-6596/1402/2/022105

The biodegradation process by microbes takes place due to several factors, including temperature, soil characteristics, pH, O2 availability, nutrients, contaminants, humidity and porosity. However, those consisting of pH, temperature, nutrients, minerals, oxygen, and humidity must match the type of microorganism utilized. Temperature and pH are the most essential factors capable of affecting the working speed of enzymes in degrading the substrate. Increased temperature rises the kinetic energy in the substrate molecules, enzymes and the degradation process. However, when the temperature exceeds its limit, it leads to denaturation, and when it is too low, it inhibits the action of the enzyme. In addition, the value of acidity (pH) is also a very important factor because only certain enzymes decompose substrates according to its activity. If the pH corresponds to the activity of the enzyme, then it ability to degrade the substrate will be more optimal [10].

During the biodegradation process, microbes form biofilms on the surface which allow them to break down high molecular weight polymers into smaller sizes or produces short chains such as oligomers and monomers through enzymatic processes [11]. Small molecules pass through bacterial and semipermeable membranes and used as carbon as well as energy sources [12]. Enzymes produced by microbes to degrade plastic are very effective without causing damage to the environment [13].

Biodegradation of LLDPE plastic has been demonstrated in previous studies using a single culture bacterium Serratia marcescens which was incubated for 56 days. The result indicated that the bacteria could degrade LLDPE plastic This is evidenced by the results of the percentage loss of plastic weight during incubation of 25%[14]. Based on the description above, this study aims to examine the culture ability of a mixture of Pseudomonas aeruginosa and Brevibacterium sp. in degrading LLDPE type plastic.

2. Research methods

2.1. Mechanical LDPE plastic preparation

The plastic used in this study is a Linear Low Density Polyethylene (LLDPE), with samples stripped to 1x1 cm² in size, sterilized with 70% alcohol, and dried in UV at LAF (Bio 60-M) for approximately 15 minutes. The resulting plastic pieces are rinsed with distilled water and dried in an oven at 50°C for 24 hours [15]. It is weighed using an analytical balance to determine the initial dry weight of the plastic.

2.2. Bacterial cultivation

Mixed culture of *Pseudomonas aeruginosa* and *Brevibacterium* sp. that was collected from Biology/Environmental Microbiology Laboratory, Environmental Engineering Department, Trisakti University. It was used as a biodegradator to degrade LLDPE plastic. It was further cultivated on NA growth media for 7-14 days at room temperature and placed in an incubator for 48 hours.

2.3. Biodegradation of LLDPE plastic

LLDPE plastic removal test was carried out in 2 stages, namely optimization of temperature and acidity value (pH). The first step in determining the optimization of temperature variations was prepared Nutrient Broth (NB) growth medium in a 100 mL container added with 1 N NaOH solution to produce pH value of 7. Then, 10 grams of 1x1 cm² LLDPE plastic stripped were added, to 10% mixed culture in 80 mL of total solution volume. The solution was treated with different temperature variations, namely 25, 30, and 35 (°C). At each treatment, incubation was carried out in a shaker with a rotating speed of 180 rpm for 30 days.

After obtaining the optimum temperature, acidity value (pH) was determined by varying the values of 5, 7 and 9. On the 30th day, a piece of plastic sample was washed with 70% Ethanol solution to remove the mass of bacterial cells forming the remaining film in the surface layer. Plastic samples rinsed with 70% Ethanol solution are dried at 45°C for 24 hours [15] with several analytical methods used in determining the existence of allowances, including Gravimetric and Fourier Transform Infrared (FTIR) analysis methods [16].

th Annual Applied Science and Engineering Conference		IOP Publishing
Journal of Physics: Conference Series	1402 (2019) 022105	doi:10.1088/1742-6596/1402/2/022105

2.4. Percentage decrease in LLDPE plastic sample weight

Plastic samples were incubated and dried, then weighed with analytical balance. This is carried out to determine the percentage of weight reduction in plastic samples gravimetrically. The following formula was used to determine it:

% weight loss =
$$\frac{a-b}{a}$$
x 100% (1)

a = The weight of the plastic before it is degraded

b = Plastic weight after being degraded

The percentage of biodegradation was evaluated by comparing the initial dry weight of polyethylene before and after incubation. The research hypothesis is that microorganisms uses polyethylene as a carbon source other than NB media [17].

3. Resplt and discussion

Mixed culture of *Pseudomonas aeruginosa* and *Brevibacterium* sp. has the ability to degrade xenobiotic polymer compounds [15]. It is an evident to reduce LLDPE plastic for 30 days with the percentage based on temperature and pH variations as shown in figures 1 and figure 2.

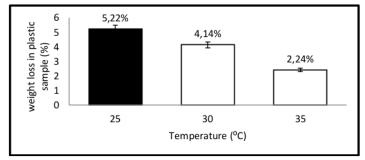


Figure 1. LLDPE Plastic Biodegradation - % of weight loss of LLDPE plastic based on temperature variations.

Mixed culture of *Pseudomonas aeruginosa* and *Brevibacterium* sp. are able to grow well during the 30 days' incubation period in Erlenmeyer containing Nutrient Broth (NB) and 10 grams of LLDPE plastic samples, with differing temperatures, of 25, 30 and 35 (°C). The highest percentage of plattice weight allowance of 5.22% occurred at 25°C. This proves that there is a biodegradation process of LLDPE plastic by a mixed culture of *Pseudomonas aeruginosa* and *Brevibacterium* sp.

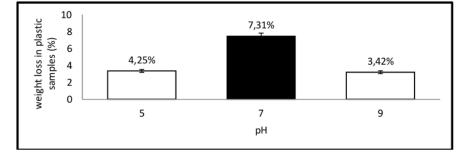


Figure 2. LLDPE Plastic Biodegradation - % of weight loss of LLDPE plastic based on temperature variations.

IOP Publishing

4th Annual Applied Science and Engineering Conference Journal of Physics: Conference Series 1402 (2019) 022105 doi:10.1088/1742-6596/1402/2/022105

With the same environmental conditions, at a temperature of 25°C culture mixture of Pseudomonas aeruginosa and Brevibacterium sp. also grow well in containers containing Nutrient Broth (NB) and 10 grams of LLDPE plastic samples with varying 2H values of 5,7 and 9. The largest percentage percentage of 7,31% occurs at pH 7. Mix Culture isolate of Pseudomonas aeruginosa bacteria and Brevibacterium sp. sticking to form a biofilm on the surface of LLDPE plastic samples which is one of the carbon sources in the Nutrient Broth (NB) media. Biofilms on plastic surfaces also grows by utilizing polymers as carbon sources [17]. In primary degradation, the main chain divides and forms oligomers or monomers owing to the presence of an enzyme secreted by bacteria to break down the main polymer chain [18-20]. Therefore, the mixed culture of *Pseudomonas aeruginosa* and *Brevibacterium* sp. era able to degrading LLDPE plastic samples.

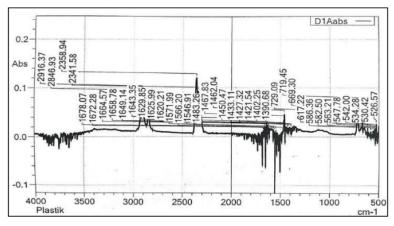


Figure 3. LLDPE Plastic Biodegradation - LLDPE plastic FTIR spectrum before treatment.

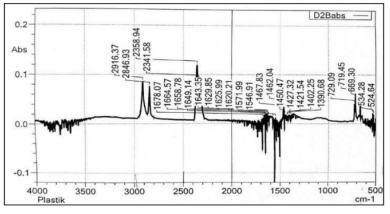


Figure 4. LLDPE Plastic Biodegradation - LLDPE plastic FTIR spectrum after treatment.

Biodegradation of **1**LDPE plastic was confirmed using Fourier Transform Infrared (FTIR) in the range of wave numbers 2500-3000 cm-1 which is a typical peak of PE compounds (Figures 3 and 4). In incubated or treated samples, there was a decrease in intensity, from an initial intensity of 0.093 at wavelengths of 2846.93 cm-1 and 0.121 at wavelengths of 2916.37 cm-1 (Figure 3) to 0.076 at wavelengths of 2846.93 cm-1 and 0.086 at wavelengths of 2916.37 cm-1 (Figure 4). Gravimetric and th Annual Applied Science and Engineering Conference

IOP Publishing

Journal of Physics: Conference Series

1402 (2019) 022105 doi:10.1088/1742-6596/1402/2/022105

FTIR analyzes that have been carried out show the ability of a mixture of *Pseudomonas aeruginosa* and *Brevibacterium* sp. to degrade LLDPE plastic by using it as a carbon source [21].

4. Conclusion

Mixed culture of this bacterium is able to grown in the growth media of Nutrient Broth (NB) containing LLDPE plastic. This study also proved that *Pseudomonas aeruginosa* and *Brevibacterium* sp. has the potential to degrade LLDPE plastic at pH values of 5, 7, 9 and temperatures of 25, 30, 35 (°C). The highest percentage of plastic dry weight loss of 131% gravimetrically occurs at 25°C and pH 7. It is suspected that mixed culture of bacteria is able to utilize LLDPE plastic as a cacon source or energy source for its growth. Further studies are needed for plastic degradation by Mixed culture of *Pseudomonas aeruginosa* and *Brevibacterium* sp. takes place faster with a higher percentage allowance.

References

- Poonam K, Rajababu V and Patel H. 2013. Diversity of Plastic Degrading Microorganisms and Their Apparaisal on Biodegradable Plastic *Journal Ecology and Environmental Research* 11(3) 441-449
- [2] Kavitha R, Anju K Mohanan and Bhuvaneswari V 2014 Biodegradation of low density polyethylene by bacteria isolated from oil contaminated soil *International Journal of Plant*, *Animal and Environmental Sciences*
- Pramila R and Ramesh K V 2011 Biodegradation of low densitypolyethylene (LDPE) by fungi isolated from municipal landfill area *J Microbiol Biotechnol* 1 131-136
- [4] Jayasiri H B, Purushothman C S and Vennila A 2013 Plastic litter accumulation on high-water strandline of urban beaches in Mumbai, India *Environ Monit Assess* 185 7709-7719
- Baljit S and Nisha S 2008 Mechanistic Implications of Plastic Degradation *Polymer Degradation* and Stabiliwty 93 561-584
- Bhardwaj H, Gupta R and Tiwari A 2012 Microbial Population Associated With Plastic Degradation Scientific Reports 5 272-274
- [7] Alshehrei, Fatimah.2017. Biodegradation of Synthetic and Natural Plastic by Microorganisms. Journal of Aplied & Environmental Microbiology. 5, 1: 8-19.
- [8] Yoon M G, Jeon H J and Kim M N 2012 Biodegradation of Polyethylene by a Soil Bacterium and AlkB Cloned Recombinant Cell J Bioremed Biodegrad 3(4) 1-8
- [9] Kumar S, Das P M, Rebecca L J and Sharmila S 2013 Isolation and identification of LDPE degrading fungi from municipal solid waste *Journal of Chemical and Pharmaceutical Research* 5(3)78-81
- [10] Shallu S, Hardik P and Jaroli D P 2014 Factors Affecting the Rate of Biodegradation of Polyaromatic Hydrocarbons International Journal of Pure&Applied Bioscience 2(3)185-202
- [11] Bhone M K, Ravi C, Meena K S, Chu S L and Kishore R S 2012 Biodegradation of Low Density Polyethylene (LDPE) by Pseudomonas Species Indian J. Microbiol. 52(3) 411-419
- [12] Alshehrei F 2017 Biodegradation of Synthetic and Natural Plastic by Microorganisms Journal of Aplied&Environmental Microbiology 5(1) 8-19
- [13] Hilmani B, Richa G and Archana T 2012 Microbial Population Associated With Plastic Degradation 1(5)
- [14] Odusanya S A, Nkwogu J V, Alu N, Etuk U G A, Ajao J A, Osinkolu G A and Uzomah A C 2013 Preliminary Studies on Microbial Degradation of Plastics Used in Packaging Potable Water in Nigeria Journal of Nigerian Institute of Food Science and Technology 31(2) 63-72
- [15] Al-Jailawi, Majid H, Rasha S Ameen and Ali A Al-Saraf 2015 Polyethylene degradation by Pseudomonas putida S3A 90-97
- [16] Ponniah S, Anandan S, Kaliappan N, Thangavelu S and Veerapandiyan T 2015 Biodegradation of Plastics by Pseudomonas putida isolated from Garden Soil Samples 1(3) 90-97
- [17] Sonil N and Smiti S S 2010 Biodegradability of Polyethylene by Brevibacillus, Pseudomonas,

4th Annual Applied Science and Engineering Conference		IOP Publishing
Journal of Physics: Conference Series	1402 (2019) 022105	doi:10.1088/1742-6596/1402/2/022105

and Rhodococcus spp New York Science Journal 3(7)

- [18] Priyanka N and Archana T 2011 Biodegradability of Polythene and Plastic by the Help of Microorganism: A Way for Brighter Future Peng J Environment Analytic Toxicol 1(4)
- [19] Usha R, Sangeetha T and Palaniswamy M 2011 Screening of polyethylene degrading microorganisms from garbage soil *Libyan agriculture research center journal international* 2(4) 200-204
- [20] Fachrul M F and Rinanti A 2018 Bioremediation of Microplastic Pollutant in Aquatic Ecosystem by Indigenous Bacteria *Prosiding Seminar Nasional Kota Berkelanjutan*
- [21] Atefeh E, Ahmad A P, Hossein A A, Farzin S and Ensieh E 2013 Biodegradation of Low-Density Polyethylene (LDPE) by Mixed Culture of Lysinibacillus xylanilyticus and Aspergillus niger in Soil *PLoS ONE* 8(9)

6

Biodegradation of LLDPE plastic by mixed bacteria culture of Pseudomonas aeruginosa and Brevibacterium sp.

ORIGINALITY REPORT

SIMILA	6% 14% 10% 7% student participations	PERS
PRIMAR	SOURCES	
1	Sersc.org Internet Source	3%
2	A Suwardi, R Ratnaningsih, A Rinanti. "Bioremediation of petroleum hydrocarbon by mixed bacteria culture of Pseudomonas aeruginosa and Brevibacterium sp.", IOP Conference Series: Materials Science and Engineering, 2021 Publication	3%
3	www.fe.infn.it Internet Source	3%
4	Submitted to University of Greenwich	3%
5	K R Imaniar, T Tazkiaturrizki, A Rinanti. "Fipronil removal at various temperature and pollutant concentration by using Pseudomonas aeruginosa and Brevibacterium sp. in liquid media", IOP Conference Series: Materials Science and Engineering, 2021 Publication	2%





1%

Exclude quotes Off Exclude bibliography On Exclude matches < 15 words

Biodegradation of LLDPE plastic by mixed bacteria culture of Pseudomonas aeruginosa and Brevibacterium sp.

GRADEMARK REPORT	
FINAL GRADE	GENERAL COMMENTS
/0	Instructor
PAGE 1	
PAGE 2	
PAGE 3	
PAGE 4	
PAGE 5	
PAGE 6	